

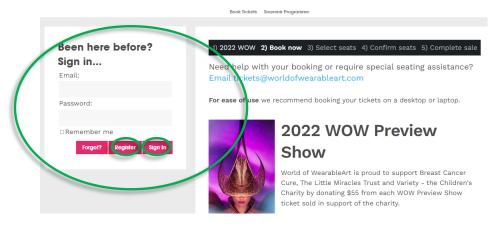
For the best user experience, we recommend booking your tickets using a desktop computer or laptop.

STEP 1: Click through to ticket booking site using the url link from the charity.

STEP 2: You need to be registered on our system to purchase WOW Preview Show tickets.

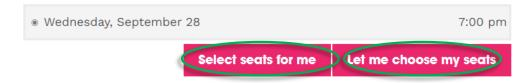
If you have purchased tickets before you can sign in using your email and relevant password.

If you are not registered, you will need to register and create a password.



STEP 3: Choose between: 'select seats for me' or 'let me choose my seats'

Select a performance:



STEP 4: Refer to the seating plan and select the seating block or table seating you would like to sit in.

The seating block options available for the WOW Preview Show are: Block A, Block B, Block C, Block 8 or Table seating.

Please note:

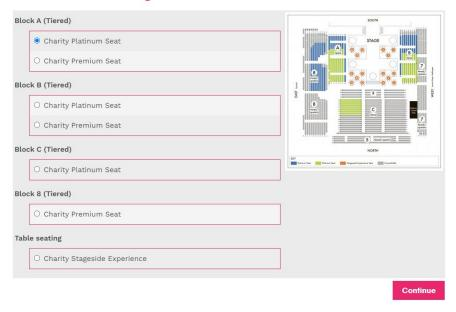
Blue seats are Premium Seats and cost: \$125

Green seats are Platinum Seats, they include a Souvenir Programme and cost: \$150

Orange seats are Stageside Experience Seats, seated at a table beside the stage, and include a piccolo of bubbles, tasting platter and Souvenir Programme. Cost: \$185

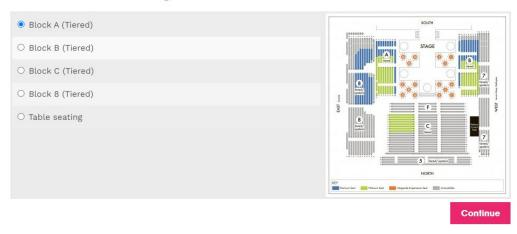
If you chose "Select seats for me" it will appear like this...

Please select a seating block:



Or if you chose "Let me choose my seats" it will appear like this...

Please select a seating block:



STEP 5: Select the number of tickets you would like to book. Then select Continue button.

How many tickets?

Please enter how many tickets you would like to book:		
	2	seats
		Confinue

STEP 6: Select the individual seats you would like to purchase by clicking on them, then click the 'Confirm Seats' button.

Top Tip: Use the Zoom in/Zoom out buttons for best visibility of seating options

STEP 7: Review your selected seats. Next to the charity you wish to support enter the number of tickets you would like to purchase. Then click 'Checkout'.

Please note: Stageside Experience and Platinum Seats include a WOW Souvenir Programme so there is no need to buy separately.

STEP 8: Review your order and click 'Checkout now'.

STEP 9: You have the option of adding Refund Protection to your booking. Select 'Yes please' or 'No thanks'.

STEP 10: Review Cart Contents and Your Details. Read and accept Terms & Conditions of Sale. Click **'Complete Sale**'.

Please note:

Once you have completed your purchase you will be emailed your e-tickets. Please check the junk box of your email if your tickets do not appear in your inbox.

On behalf of World of WearableArt and your chosen charity, we thank you for your support. We look forward to seeing you at the WOW Preview Show on Wednesday 28 Sept at 7pm!

